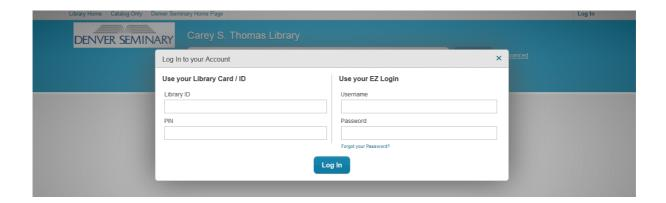
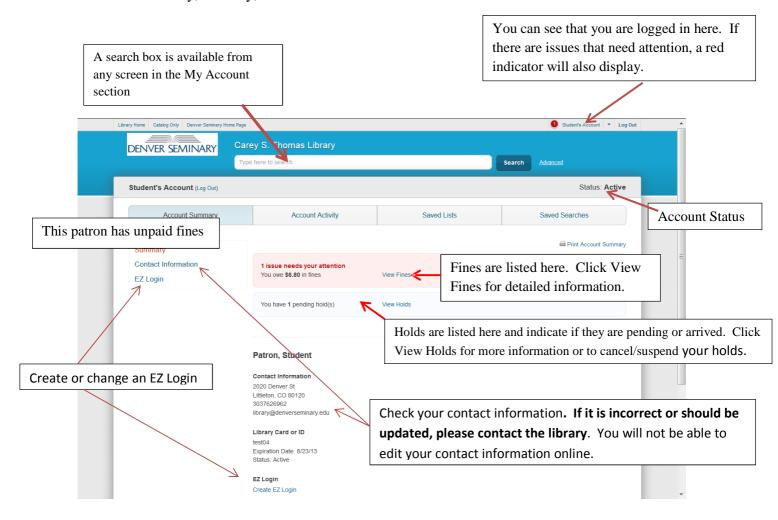
LS2PAC Online Catalog My ACCOUNT



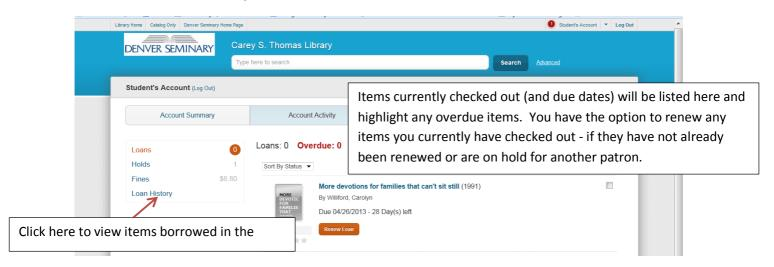
Click on the "My Account" button to access your library account. Fill in your Library ID (14 digit library card barcode) and PIN. (If you previously set up an EZ Login, you may use the EZ Login option.) Click Log In



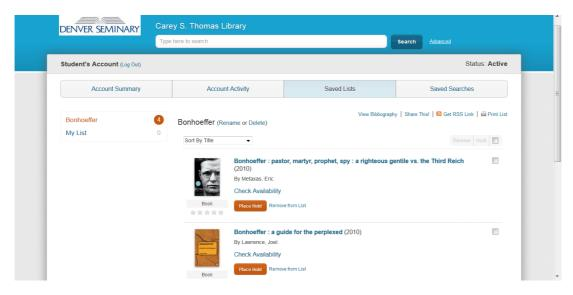
The "My Account" Views provide access to information about your library account. The default is the Account Summary view. Clicking on the Account tabs, you can toggle between Account Summary, Activity, Saved Lists or Saved Searches views.



This is the Account Activity view:



This is the Saved List View. This patron has one saved list – titled 'Bonhoeffer' - containing 4 items. Lists may be deleted or renamed. Clicking on any of the titles in a list will bring up the detailed record. Items may be removed from lists and holds may be placed on items that are checked out. You may share lists by email, print lists, view/print bibliographic information in MLA format, or add a RSS feed to your saved list to get continuous updates.



This is the Saved Search view. This patron has only one saved search – titled Bonhoeffer. Searches may be renamed or deleted. Clicking on the title of a saved search will rerun the search in LS2PAC and bring up a list of records that meet the established search criteria. You may sort your searches (if you have more than one) by name, date created, relevance or update. An RSS option allows you to receive automatic updates to your search.

